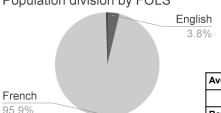
Regional Socio-Economic Data -RTS Montérégie Est (MEPEC territory*)

Population division by FOLS

Population by Age Group



Total Population 505.470

English 19,130

French 484.805



info@mepec-pemca.org www.mepec-pemca.org

Karoll-Ann Carrier (450) 281-3732

Email Website

Executive Director Phone

Map of RCMs served by MEPEC

(+ Vieux-Longueuil)

Main Office 551 Boul.

Sir-Wilfrid-Laurier. Suite 106. Beloeil, J3G 0A4

Administrative Region

Montérégie (East)

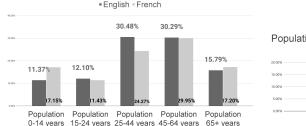
Réseau territorial de services (RTS)

RTS de la Montérégie-Est

Community and Regional Profile

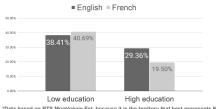
Average incomes for MEPEC territory**			
	English	French	Total
Before Tax	\$41,392	\$46,358	\$45,962
After Tax	\$33.900	\$37.532	\$37.241

*Data based on a compilation & combination of RCMs which form a territory that most resembles RTS de la Montérégie-Est

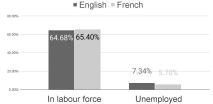




Education Level in Population 15+



Labour Force and Unemployment Rate



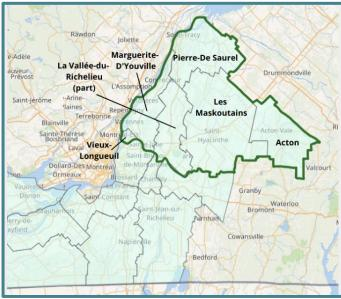
*Data based on RTS Montérégie Est, because it is the territory that best represents MEPEC's coverage, and includes Vieux-Longueuil

Areas of Activity

- FRCC
- Health & social services
- Senior workshops
- · ESC Representation
- · Early childhood
- Literacy

Strategic Orientation

- Increase MEPEC visibility
- · Increase & retain memberships
- · Increase & retain partnerships (develop network)
- Increase services available to ESC.
- Create standard operational business procedures



Map from Wikimedia maps, by @ OpenStreetMap contributors, https://www.openstreetmap.org/copyright https://fr.wikipedia.org/wiki/Mont%C3%A9r%C3%A9gie#/map/0

Secrétariat aux relations avec les Québécois d'expression anglaise



Chart data from: Dr. Joanne Pocock for CHSSN. Demographic Profiles of the English-speaking Communities (Baseline Data Report Series 2017-18). March 2018.

Table data from: Statistics Canada. 2016 Census of Population. Data tables: Selected Demographic, Cultural, Educational, Labour Force and Income Characteristics (984), First Official Language Spoken (6), Age (8B) and Sex (3) for the Population in Private Households of Canada, Provinces and Territories, Census Divisions and Census Subdivisions, 2016 Census - 25% Sample Data. Source: Statistics Canada Catalogue no. 98-400-X2016352