Regional Socio-Economic Data -Gaspésie (CASA territory*)

Population division by FOLS

Total Population 48,280

Average incomes for CASA territory*

\$28.216

\$25.654

English

English 6,310

English

13.1%

French 41.965

Before Tax

After Tax



Committee for Anglophone Social Action

Community and Regional Profile

Executive Director Kim Harrison

Email

info@casa-gaspe.com

Phone 418-752-5995 418-752-2127 1-877-752-5995

Website casa-gaspe.com

Main Office 168 Gerard D. Levesque Street. New Carlisle, GOC 1Z0

Areas of Activity Strategic Orientation

Employability (RIESS) Early childhood Tourism Senior services Health and social services Mental Health & Wellness

· Regional development · Representation and

knowledge development

· Collaboration and

volunteerism

Youth

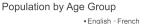
Youth

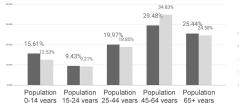
· Access to health and social Arts, culture and Heritage services

· Arts, culture and heritage

French

86.9%







French

\$34.506

\$29.537

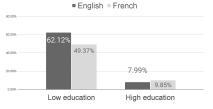
Total

\$33,704

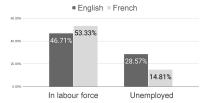
\$29.039

Below LICO

Education Level in Population 15+



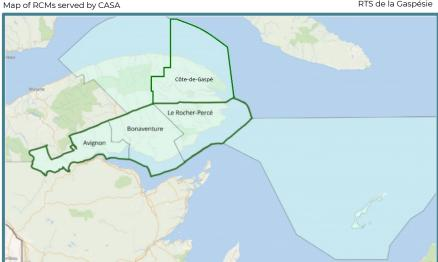




Map from Wikimedia maps, by @ OpenStreetMap contributors. https://www.openstreetmap.org/copyright https://fr.wikipedia.org/wiki/Gasp%C3%A9sie%E2%80%93%C3%8 Eles-de-la-Madeleine#/map/0

Gaspésie—Îles-de-la-Madeleine Réseau territorial de services (RTS)

Administrative Region RTS de la Gaspésie





*Data based on a compilation & combination of data from each RCM represented by CASA (Avignon, Bonaventure, le Rocher-Percé) Chart data from: Dr. Joanne Pocock for CHSSN. Demographic Profiles of the English-speaking Communities (Baseline Data Report Series 2017-18). March 2018

Table data from: Statistics Canada. 2016 Census of Population. Data tables: Selected Demographic, Cultural, Educational, Labour Force and Income Characteristics (984), First Official Language Spoken (6), Age (8B) and Sex (3) for the Population in Private Households of Canada, Provinces and Territories, Census Divisions and Census Subdivisions, 2016 Census - 25% Sample Data, Source: Statistics Canada Catalogue no. 98-400-X2016352.