### Regional Socio-Economic Data -Les Îles-de-la-Madeleine

Population division by FOLS English 5.7%

**Total Population** 12,190

**English** 695

French 11.495



**Executive Director** 

Helena Burke

info@micami.ca

Email

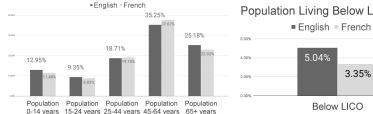
Phone 418 985-2116

Average incomes for les Îles-de-la-Madeleine			
	English	French	Total
Before Tax	\$44,446	\$37,572	\$37,974
After Tax	\$35,877	\$31,883	\$32,119

### Population by Age Group

French

94 3%



# Population Living Below LICO



Below LICO

#### Education Level in Population 15+

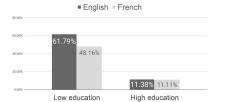
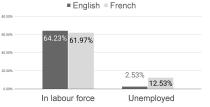


Chart data from: Dr. Joanne Pocock for CHSSN. Demographic Profiles of the English-speaking Communities (Baseline Data Report Series 2017-18). March 2018. Table data from: Statistics Canada, 2016 Census of Population, Data tables: Selected Demographic, Cultural, Educational, Labour Force and Income Characteristics (984), First Official Language Spoken (6), Age (8B) and Sex (3) for the Population in Private Households of Canada, Provinces and Territories, Census Divisions and Census Subdivisions, 2016 Census - 25% Sample Data. Source: Statistics Canada Catalogue no. 98-400-X2016352.

## Labour Force and Unemployment Rate



WARNING: Caution should be used when assessing the situation of Îles-de-la-Madeleine given the census is conducted during 12-14 weeks of the year that this small English-speaking population is most likely to be actively employed. A survey limited to the active period of their seasonal work rather than off-season may not accurately reflect their overall socio-economic status, (direct citation from p. 12 of English-speaking communities of Gaspésie-Îles-de-la-Madeleine by CASA, CAMI, Vision, and CHSSN https://casa-gaspe.com/wp-content/uploads/2019/10/CASA-Regional-Profile-ENGL SH Gasp%C3%A9sie-les-lles-2018.pdf)

· Early childhood Seniors

· Culture & heritage Tourism

· Mental health support · Socio-economic development

· Health & Social Services

#### Areas of Activity Strategic Orientation

· ESC visibility/advocacy

· Promote ESC's cultural identity

· Increase sense of belonging · Inclusion of ESC in tourism sector

· Population retention & increase

· Increase in scope of activity (services)

· Leadership role in social, economic, and community development

**Administrative Region** Gaspésie—Îles-de-la-Madeleine

Réseau territorial de services (RTS) RTS des Îles

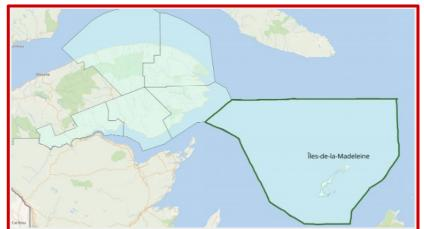
Map of RCM served by CAMI

Website

micami.ca

Main Office

787, ch. Principal. Grosse-Île, G4T 6B5



Map from Wikimedia maps, by @ OpenStreetMap contributors, https://www.openstreetmap.org/copyright

https://fr.wikipedia.org/wiki/Gasp%C3%A9sie%E2%80%93%C3%8Eles-de -la-Madeleine#/map/0

Secrétariat aux relations avec les Québécois d'expression anglaise

